DOI: http://dx.doi.org/10.18782/2320-7051.2340

ISSN: 2320 – 7051 *Int. J. Pure App. Biosci.* **4** (**4**): 185-192 (2016)





Research Article

Influence of Pre - Sowing Treatments on Seed Germination and Seedling Quality in Canes

Shivaraj S. Patil and Krishna A.*

Department of Forest Biology and Tree Improvement, College of Forestry, Sirsi-581 401, University of Agricultural Sciences, Dharwad, Karnataka, India *Corresponding Author E-mail: krishna.comar@gmail.com Received: 21.07.2016 | Revised: 1.08.2016 | Accepted: 4.08.2016

ABSTRACT

A comprehensive laboratory study entitled "Influence of pre- sowing treatments on seed germination and seedling quality in Canes." was undertaken at Department of Forest Biology and Tree Improvement, College of Forestry, Sirsi, University of Agriculture Sciences, Dharwad during 2014-15. Different chemical and non-chemical, physical and other pre-sowing seed treatments were tried to study the effect of presowing treatments on seed germination and seedling qualities. Fresh seeds of Calamus thwaitesii and Calamus nagabettai were used separately for each treatment with three replications using CRD design. The pre-sowing treatments exhibited significant differences in seed germination percentage in both the species. The maximum germination of 91.33 per cent and 61.00 per cent was recorded in removal of sarcotesta treatment in Calamus thwaitesii and Calamus nagabettai respectively. The increase in germination percentage due to removal of sarcotesta was 30.67 and 40.00 per cent over the control in both the species respectively. The higher mean daily germination values of 1.78 and 1.22 and peak values of 1.87 and 1.24 were observed in removal of sarcotesta in Calamus thwaitesii and Calamus nagabettai respectively. Similarly speed of germination was significantly higher in all the pre sowing treatments compared to control. The pre-sowing treatments had significant influence on seedling length and root length during experimentation. Maximum shoot length at the end of germination period was found to be 12.95 cm and 9.53 cm which were recorded in sarcotesta removal treatment in Calamus thwaitesii and Calamus nagabettai respectively. The same treatment has showed significantly higher seedling vigour index of 3159 in Calamus thwaitesii and 1214 in Calamus nagabettai.

Key words: Canes, sarcotesta, germination. peak value and vigour

INTRODUCTION

In recent years biodiversity degradation is affecting the global vegetation with raising levels. Lack of ecological consideration and internalisation of ecological costs have resulted in habitat disturbance and extinction of many species of flora and fauna. Due to increasing awareness of these problems and concerns on climate modifications, efforts should be made to conserve existing biodiversity not only in restricted areas reserves but also in modified local ecosystems.

Cite this article: Patil, S.S. and Krishna, A., Influence of Pre - Sowing Treatments on Seed Germination and Seedling Quality in Canes, *Int. J. Pure App. Biosci.* **4**(**4**)**:** 185-192 (2016). doi: http://dx.doi.org/10.18782/2320-7051.2340

ISSN: 2320 - 7051

In this perspective forest products extraction should be considered on more ecological level through the reduction of the logging impacts or the empowerment of alternative resources⁹.

Rattans are climbing palms belonging to the family Arecaceae (Palmae). Although rattans are still found in the natural forests in Karnataka, they are restricted to less accessible areas. One of the major reasons for the depletion of resources appears to be the indiscriminate extraction of rattans due to heavy demand for raw material. Even immature rattans are extracted before they could bear flowers or fruits, which drastically affect the production of seeds. On the other hand this is partially due to the non-adherence to the prescribed cutting cycles, and also due inadequate information available on to silviculture aspects of species for purposes of developing sound management practices. Another factor which has substantially affected the status of the cane resource is the large scale conversion of natural forests into plantations and agricultural purposes, thus destroying the original habitat of canes. As a result of such continuous pressures on the natural habitat of rattans, the broad genetic base of rattan is being reduced rapidly⁴.

The severe depletion in the rattan resources resulted in an urgent need for effective conservation and propagation measures to be taken. The available resources in India are scarce to meet the demands of the cane industry creating a wide gap between demand and supply. But this can be reduced by augmenting the existing resources by large scale cultivation of canes. The increasing global demand for rattans necessitated the research on the seed production and quality seedling production, propagation aspects of rattans species.

The major difficulty in establishing forest plantation of this species is poor germination capacity of seeds. It also shows a poor recruitment in the wild. A uniform germination with good vigour is necessary for the production of uniform production stock which is prerequisite for any successful domestication and large scale afforestation programme. Seeds are produced in large number and are readily available each year or at a definite interval and it can be stored for future use³. Foresters are facing a major problem in the propagation of rattan species due to dormancy condition which prevents the easy germination of the rattan seeds. This can be altered by seed treatments, subjecting the seeds to favorable condition of moisture and temperature. Hence, a study of the pre-sowing treatments and nutrient response holds major scope in the propagation of rattan seedlings which usually could not germinate well under ordinary conditions due to dormancy. With this background information, the present study was carried out to standardize pre-sowing treatments for early germination and better seedling establishment in canes.

MATERIAL AND METHODS

A natural population of *Calamus thwatesii* was identified in a semi- evergreen forest of Katagal forest range, Honnavar division, Uttara Kannada in the month of April and Calamus nagabettai identified was in evergreen forest of Kukke Subramanya, Sulllia taluk in Dakshina Kannada in the month of July (Plate -1). The fruits were randomly collected from ten mature mother trees, when the fruit colour turns to yellow. Soon after collection, the fruits were brought to the laboratory in gunny bags, processed to get clean, pure seeds of high physiological quality. The outer coat of the fruit is extracted by manual pressing; the fruits are macerated and thoroughly washed under running water to remove all pulp that is adhered to the fruit. Finally the seed is allowed to air dry in laboratory condition. Since the difference in the seed collection period, the experiments were conducted separately. Immediately after collection fruits outer coat removed in the laboratory. After seed processing, seeds were dried under shade in a well-ventilated place. Three hundred randomly collected fresh seeds of both species were used for each treatment which was replicated thrice. In control, seeds were sown without any treatment. For treatment T₂ the outer sarcotesta part of the

Patil and Krishna

fruit was removed. In T₃ the hilum part of the fruit was removed. In treatment T_4 , T_5 seeds were soaked in ratio of 1:2 proportions seed to chemical solution (Gibberllic acid with 500 ppm and 1000 ppm) respectively for 8 hours. In treatment T_6 seeds were rubbed in hard surface with sand for reducing the hardness of the seed. In treatment T7 seed were soaked in chemical solution KNO₃ for 8 hours. In treatment T₈ seeds were soaked in Cow dung slurry for 5 days. In treatment T₉ seeds were dipped in boiling water for 5 min. For Mini sachet method the seeds were sown in open bed by providing airtight polythene covering after giving a mulch of dried grass to retain moisture. Then seeds were exposed to direct sunlight in same condition for five days. All the treatments were timed in such a way that all of them would end at the same time. After imposing all the treatments, seeds were sown in nursery bed. Aftercare like watering and weeding was done regularly as and when required throughout the experimental period¹.

RESULTS AND DISCUSSION

High quality seeds are key factor for successful forest plantations. A rattan produce seed in bulk, but their germination per cent is very low if sown as such. Several species of the family *Arecaceae* have mysterious physical numbness in varying degrees, demanding pre-treatment in water or growth regulatory chemicals, chemical or mechanical stratification or even degrees of exposure to brightness⁷.

The different pre-sowing treatments exhibited significant difference in seed germination percentage in both the species. The maximum germination percentage 91.33 per cent and 61.00 per cent was recorded in removal of sarcotesta treatment in Calamus thwaitesii and Calamus nagabettai respectively (table 1 and fig-1). The increase in germination percentage due to removal of sarcotesta was 30.67 and 40 per cent over the control in both the species respectively. Increased germination might be due to the removing the all fleshy part of the seed and moderate soil temperature which triggers the

germination process in the seed. The positive effect of sarcotesta removal was established in the investigations of Renuka and Rao¹⁰. These results were in line with investigations of Maithani *et al*⁵., and Barylnikova².

Seeds treat with GA₃ 1000 ppm for 8 hrs (T₅) also has high germination percent 89.33 and 54.33 in *Calamus thwaitesii* and *Calamus nagabettai* respectively. Number of investigators has reported hastening effect on germination by soaking seed in 10 to 2000 ppm concentration of GA₃ for 1 to 3 days^{6,7} and 10-25 ppm GA₃ worked well for a wide variety of species.

Apart from sarcotesta removal treatment, GA₃, 1000 ppm, GA₃ 500 ppm 8 hrs (T_4) , T_9 (boiling water treatment 5 min) and T_6 (sand scarification) also recoded higher seed germination in Calamus thwaitesii. Similar trend was noticed in case of Calamus nagabettai this may be because of the canes seeds exhibiting the both seed coat and embryo dormancy. Hence, the physical and chemical treatments help in clearing the double dormancy in canes. Better adaptability of the seeds to the nursery conditions may also have played a significant role for their successful germination results.

All the pre-sowing treatments significantly improved the seed germination over control, except the seeds treated with mini sachat method for 5 days in Calamus thwaitesii and removal of hilum in Calamus nagabettai. This poor performance in these treatments may be due to the loss of moisture and size of the seed respectively. Compared to Calamus thwaitesii, Calamus nagabettai was very slow in germination perhaps for this reason the distribution is limited. In both the species germination was early in T₂ (Removal of Sarcotesta) and GA₃ 1000 ppm (T₅) but the time taken to germination was different.

The mean daily germination and peak values differed significantly over control. The higher mean daily germination (1.78) and (1.22) and Peak value (1.87) and (1.24), and (1.10) and Peak value (1.85) and (1.15) was observed in removal of sarcotesta in *Calamus thwaitesii* and *Calamus nagabettai*

Patil and Krishna

Int. J. Pure App. Biosci. 4 (4): 185-192 (2016)

(table respectively 2). The pre-sowing treatments initiated early germination and reduced period of germination by facilitating enhanced imbibitions of water into cotyledons and hastened the biochemical reactions; intern increased the mean daily germination and peak value. Thus the liberation of enzyme rapidly increases the whole system that is already in motion, so that when the seeds are sown, developmental processes go on rapidly. It leads to higher germination with reduced germination period.

In general, the rate of germination was significantly higher in all the pre sowing treatments compared to control. This difference in treated seeds might be due to altered physiology of embryos and liberating enzymes. It may mobilize storage reserves for seed germination, which helped to enhance the germination. These results are in line with the results of Renuka⁹, who found high mean daily germination, speed of germination and peak values in removal the outer part sarcotesta in *Calamus thwaitesii*.

The mean seedling height in both species was significant among different presowing treatments. Maximum seedling height at the end of germination period was found to be 12.95 cm and 9.53 cm which were recorded in sarcotesta removal treatment in Calamus thwaitesii and Calamus nagabettai respectively. Again the same treatment has significantly higher seedling vigour index of 3159 in Calamus thwaitesii and 1214 in Calamus nagabettai (table 3 and fig-2). A fruit at maturity level also produces seedlings characterized by maximum size, dry matter production and vigour index⁸.

Treatments	Germination %		Mean daily germination		Peak value	
	C. thwaitesii	C. nagabettai	C. thwaitesii	C. nagabettai	C. thwaitesii	C. nagabettai
T ₁ Control	60.66 (51.15)*	21.00 (21.27)	1.10	0.49	1.30	0.51
T ₂ Removal of	01 22 (72 97)	(1.00.(51.25)	1 79	1.00	1.07	1.24
Sarcotesta	91.33 (72.87)	61.00 (51.35)	1.78	1.22	1.87	1.24
T ₃ Removal of		17.22 (24.60)	1.07	0.42	1 47	0.45
Hilum	69.66 (56.57)	17.33 (24.60)	1.27	0.42	1.47	0.45
$T_4 GA_3 \ 500$	88.35 (70.04)	38.33 (38.25)	1.72	0.86	1.82	0.89
ppm (8 h)						
T ₅ GA ₃ 1000	89.33 (70.93)	54.33 (47.48)	1.76	1.10	1.85	1.15
ppm (8 h)	69.55 (70.95)					
T ₆ Sand	74.66 (59.77)	49.33 (44.61)	1.45	1.02	1.52	1.09
scarification	74.00 (39.17)	49.33 (44.01)	1.75	1.02	1.52	1.09
T ₇ KNO ₃ 2 %	71.33 (57.62)	28.66 (32.36)	1.45	0.62	1.50	0.66
(8 h)						
T ₈ Cow dung	69.00 (56.16)	25.33 (30.21)	1.26	0.51	1.30	0.52
slurry (5 days)	09.00 (30.10)	25.55 (50.21)	1.20	0.51	1.50	0.52
T ₉ Boiling	85.66 (67.75)	33.33 (35.26)	1.23	0.76	1.33	0.78
water (5 m)	05.00 (07.75)	33.33 (33.20)	1.25	0.70	1.55	0.78
T ₁₀ Mini sachet	40.33 (39.42)	31.00 (33.83)	0.88	0.68	0.90	0.71
method (5 days)	+0.33 (37. + 2)	51.00 (55.05)	0.00	0.00	0.70	0.71
SEm±	14.88	4.01	0.34	0.09	0.34	0.1
CD @ 5%	43.9	11.82	0.99	0.25	1.01	0.28

 Table 1: Effect of various pre-sowing treatments on seed germination%, Mean daily germination and

 Peak value in C. thwaitesii and C. nagabettai

* - Figures in parenthesis are arc sign transformed values

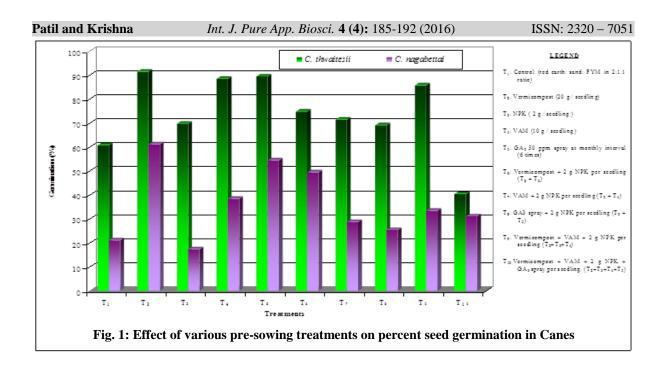


Table 2: Effect of various pre-sowing treatments on germination value, rate of germination and root
length attributes in C. thwaitesii and C. nagabettai

Treatments	Germination value		Rate of germination		Seedling dry weight (g)	
	C. thwaitesii	C. nagabettai	C. thwaitesii	C. nagabettai	C. thwaitesii	C. nagabettai
T ₁ Control	1.43	0.24	1.12	0.50	0.18	0.32
T ₂ Removal of Sarcotesta	3.32	1.51	1.68	1.93	0.93	0.50
T ₃ Removal of Hilum	1.86	0.18	1.25	0.40	0.70	0.39
T ₄ GA ₃ 500 ppm (8 h)	3.13	0.76	1.56	0.87	0.78	0.44
T ₅ GA ₃ 1000 ppm (8 h)	3.25	1.26	1.57	1.23	0.79	0.47
T_6 Sand scarification	2.17	1.11	1.29	0.93	0.50	0.43
T ₇ KNO ₃ 2 % (8 h)	2.17	0.40	1.30	0.53	0.64	0.40
T ₈ Cow dung slurry (5 days)	1.63	0.26	1.25	0.55	0.72	0.35
T ₉ Boiling water (5 m)	1.63	0.59	1.49	0.63	0.74	0.38
T_{10} Mini sachet method (5 days)	0.79	0.48	0.82	0.64	0.12	0.41
SEm±	0.25	0.08	0.07	0.07	0.07	0.05
CD @ 5%	0.74	0.23	0.21	0.21	0.21	0.14

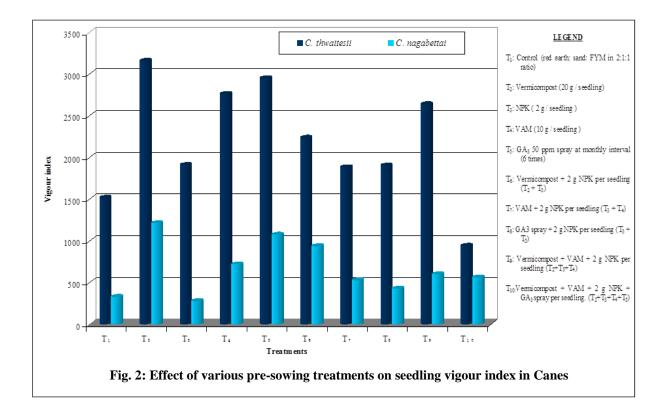
Patil and Krishna


Int. J. Pure App. Biosci. 4 (4): 185-192 (2016)

ISSN: 2320 - 7051

weight in C. <i>inwallesu</i> and C. <i>nagabellai</i>						
Treatments	Shoot length (cm)		Root length (cm)		Seedling vigor index	
	C. thwaitesii	C. nagabettai	C. thwaitesii	C. nagabettai	C. thwaitesii	C. nagabettai
T ₁ Control	7.96	7.60	17.07	8.20	1518	331
T ₂ Removal of Sarcotesta	12.95	9.53	21.64	10.60	3159	1214
T ₃ Removal of Hilum	8.44	7.90	19.02	8.60	1912	279
T ₄ GA ₃ 500 ppm (8 h)	10.32	8.80	20.96	10.00	2762	720
T ₅ GA ₃ 1000 ppm (8 h)	11.69	9.00	21.36	10.80	2952	1075
T ₆ Sand scarification	9.97	8.70	20.00	10.20	2237	938
T ₇ KNO ₃ 2 % (8 h)	8.72	8.50	17.71	10.00	1885	530
T ₈ Cow dung slurry (5 days)	8.50	8.20	19.33	8.70	1905	428
T ₉ Boiling water (5 m)	10.47	8.50	20.33	9.60	2640	603
T_{10} Mini sachet method (5 days)	6.52	8.70	16.87	9.50	944	564
SEm±	1.06	0.49	1.46	0.56	247	74
CD @ 5%	3.14	1.45	4.29	1.66	731	218

 Table 3: Effect of various pre-sowing treatments on shoot length, seedling vigour index and seedling dry weight in C. thwaitesii and C. nagabettai





REFERENCES

- Anonymous, International Rules for Seed Testing. *Seed Sci. Tech.*, 24(Supplement): 1-335 (1996).
- Barylnikova, A.D., Effect of pre-sowing treatment on the germinative capacity of seeds of certain leguminous plants. *Byull. Glavn. Bot. Sada.*, (81): 100-103 (1971).

Copyright © August, 2016; IJPAB

Int. J. Pure App. Biosci. 4 (4): 185-192 (2016)

Patil and Krishna

- Fenner, M. and Thompson, K., The ecology of seeds. Cambridge University Press. pp. 97-131 (2005).
- 4. Lakhsmana, A.C., Rattans of South India. Evergreen publishers, Bengaluru (1993).
- Maithani, G.P., Bahuguna, V.K. and Pyarelal, Seed germination behavior of *Desmodium tiliaefolium* - An important shrub species of Himalayas. *Indian For.*, 117 (3): 593-596 (1991).
- Nagao, M.A., Kanegawa, K. and Sakai, W.S., Accelerating Palm Seed Germination with Gibberelic Acid Scarification and Bottom Heat. *Horti. Sci.*, 15: 200-201 (1980).
- 7. Odetola, J.A., Studies on seed dormancy, viability, and ornamental palms germination. **31:** 24-30 (1987).

- Ramakrishnan, H.B., Jacqueline, A.S. and Vinayarai, R.S., Studies on ripeness index and pre-sowing seed treatment in *Ailanthus excelsa* Roxb. *Seed Sci. and Tech.*, 18(3): 491-498 (1990).
- Renuka, C. and Rao, A.N., Nursery practices for rattan in the Luasong Forestry Center, Subah. Rattan Taxonomy, Silviculture, Conservation, Genetic Improvement and Biotech. *Int. Plant Gen. Inst*, Regional Asia, and Pacific and Oceania (1997).
- Renuka, C., Rattans Their diversity, in habit and habitat. In : Rattan Management and Utilisation. Ed. Chand and Bhat, Proceedings of Rattan Seminar in India, Trichur, pp. 82-85 (1992).